

UNIVERSITY OF CAMBRIDGE INTERNATIONAL EXAMINATIONS General Certificate of Education Ordinary Level

CANDIDATE NAME					
CENTRE NUMBER			CANDIDATE NUMBER		

8461542503

MATHEMATICS (SYLLABUS D)

4024/22

Paper 2 May/June 2013

2 hours 30 minutes

Candidates answer on the Question Paper.

Additional Materials: Geometrical instruments

Electronic calculator

READ THESE INSTRUCTIONS FIRST

Write your Centre number, candidate number and name on all the work you hand in.

Write in dark blue or black pen.

You may use a pencil for any diagrams or graphs.

Do not use staples, paper clips, highlighters, glue or correction fluid.

DO NOT WRITE IN ANY BARCODES.

Section A

Answer all questions.

Section B

Answer any four questions.

If working is needed for any question it must be shown in the space below that question.

Omission of essential working will result in loss of marks.

You are expected to use an electronic calculator to evaluate explicit numerical expressions.

If the degree of accuracy is not specified in the question, and if the answer is not exact, give the answer to three significant figures. Give answers in degrees to one decimal place.

For π , use either your calculator value or 3.142, unless the guestion requires the answer in terms of π .

The number of marks is given in brackets [] at the end of each question or part question.

The total of the marks for this paper is 100.

This document consists of 23 printed pages and 1 blank page.



Section A [52 marks]

For Examiner's Use

Answer all questions in this section.

1 (a) (i)

Exchange rate
$$£1 = $2.06$$

£1 = 72 rupees

Manraj changes 25 200 rupees into dollars (\$).

Calculate how many dollars he receives.

Answer	\$.[2]
--------	----	------

(ii) Misja changes 380 euros into dollars (\$). He receives \$551.

How many dollars does he receive for each euro?

Answer 1 euro = \$[1]

(b)

Account	Simple interest per year
Super Saver	3.4%
Extra Saver	3.5%

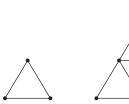
For Examiner's Use

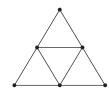
		Extra Saver	3.59	½ 0	
		rch 2011, Lydia and Simone ea oney is in a Super Saver Accou			xtra Saver Account.
(i)		much money did Lydia have i een added?	n her account or	n 31 March 20	012 after the interest
			Answer	\$	[2]
(ii)	How	1 March 2012, Lydia transferre much money did she have in the added?			
			Answer	\$	[1]
(iii)	simpl After	ne kept her money for the two e interest of 3.5% per year. all interest had been adde arch 2013 and by how much?	•		

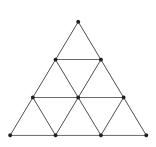
Answer had \$ more [2]

2 Small triangles are formed by placing rods between dots as shown in the diagrams.

For Examiner's Use







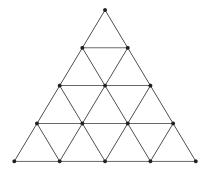


Diagram 1

Diagram 2

Diagram 3

Diagram 4

(a) Complete the table.

Diagram n	1	2	3	4	5
Number of small triangles (T)	1	4	9	16	
Number of dots (D)	3	6	10	15	
Number of rods (R)	3	9	18	30	

[2]

(b) Find an expression, in terms of n, for the number of small triangles (T) formed in Diagram n.

Answer[1]

(c) Given that R = D + T - 1, find the value of n when D = 561 and R = 1584.

Answer $n = \dots [2]$

For Examiner's Use

(d)	1, 3, 6, 10, 15,
	The <i>n</i> th term of the above sequence is $\frac{1}{2}n(n+1)$.
	Hence find an expression for R in terms of n .
	<i>Answer</i> [1]
(a)	
(e)	How many rods are there in Diagram 15?
	<i>Answer</i> [1]
(f)	Find an expression for D in terms of n .
	<i>Answer</i> [2]

3 ((a)	Solve	3(x-	5) =	5x-	7.

For Examiner's Use

Answer x = [2]

(b) (i) Solve $\frac{4y-3}{2} \le 7$.

Answer[2]

(ii) State the integers that satisfy both $\frac{4y-3}{2} \le 7$ and y > 2.

Answer[1]

(c) Solve the simultaneous equations.

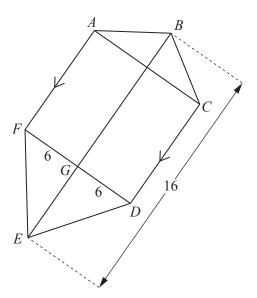
$$2x - y = 6$$
$$4x + 3y = -3$$

Answer $x = \dots$

$$y = \dots [3]$$

4 ABCDEF is a hexagon with BE as its only line of symmetry.





AF is parallel to CD and DF intersects BE at G. BE = 16 cm and DG = GF = 6 cm. The area of the hexagon ABCDEF is 138 cm².

(a) Calculate AF.

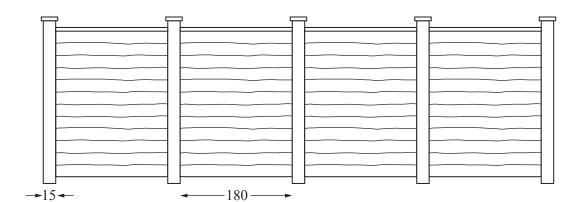
Answer		cm	[2]
--------	--	----	-----

- **(b)** The area of the hexagon ABCDEF is four times the area of the triangle DEF.
 - (i) Find *EG*.

(ii) Find EG : GB, giving your answer in the form m : n where m and n are integers.

Answer :.....[2]

5



For Examiner's Use

Mr Chan wants a fence along the side of his garden which is 8 metres long. He buys 4 fence panels and 5 posts.

Each fence panel is 180 cm wide, correct to the nearest centimetre.

Each post is 15 cm wide, correct to the nearest centimetre.

(a) If there are no gaps between the panels and the posts, is it possible for the fence to be longer than 8 metres?

Show your working.

[2]

- **(b)** A shop buys the posts from a manufacturer and sells them at a profit of 30%. The shop sells each post for \$35.10.
 - (i) How much does each post cost from the manufacturer?

Answer \$......[2]

(ii)

Fence panels	\$50.70 each
Posts	\$35.10 each

For Examiner's Use

Mr Chan buys 4 fence panels and 5 posts.

He hires a builder to put up the fence.

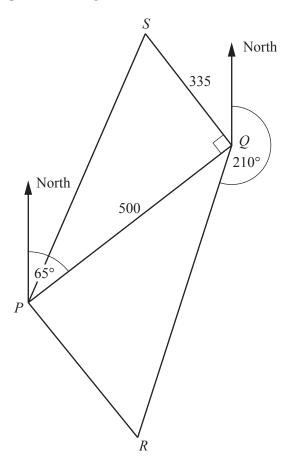
The builder charges 220% of the total cost of the fence panels and posts to do the work.

What is the total amount Mr Chan pays for his fence?

Answer	\$. [3]
--------	----	------	---

6 The diagram shows the positions, P, Q, R and S, of four hotels.





The bearing of Q from P is 065° and the bearing of R from Q is 210° . $PQ = 500 \,\text{m}$, $SQ = 335 \,\text{m}$ and $P\hat{Q}S = 90^{\circ}$.


(a) Calculate $P\hat{Q}R$.

Answer		Г1	1
21115 W C1	•••••	1 +	ı

(b) Calculate the shortest distance from P to QR.

Answer m [2]

4024/22/M/J/13

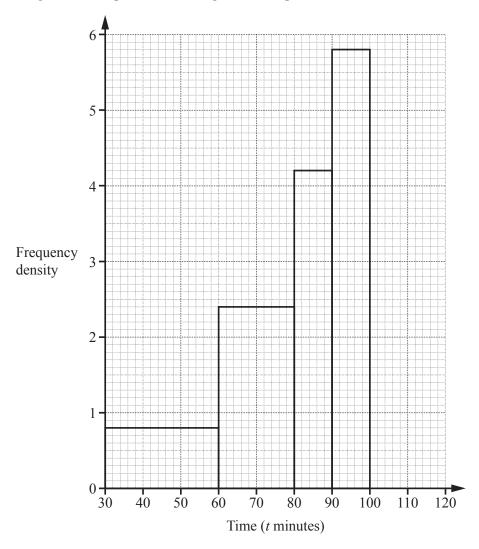


7 (a) The distribution of the times spent by 200 customers at a restaurant one evening is shown in the table.

For Examiner's Use

Time (t minutes)	30 ≤ <i>t</i> < 60	$60 \leqslant t < 80$	80 ≤ <i>t</i> < 90	90 ≤ <i>t</i> < 100	100 ≤ <i>t</i> < 120
Frequency	24	p	q	58	28

The diagram shows part of the histogram that represents this data.



(i) Complete the histogram.

[1]

(ii) Find p and q.

Answer $p = \dots$

$$q = \dots [2]$$

(iii) Estimate the probability that a customer, chosen at random, spent more than 95 minutes in the restaurant.

Answer[1]

(b) The table below shows the distribution of the ages of these customers.

For	
Examiner	Ś
Use	

Age (y years)	$0 < y \le 20$	$20 < y \leqslant 40$	$40 < y \le 60$	$60 < y \le 80$
Frequency	34	57	85	24

(i) State the modal class.

Answer[1]

(ii) Calculate an estimate of the mean age of these customers.

Answer years [3]

Section B [48 marks]

For Examiner's Use

Answer **four** questions in this section.

Each question in this section carries 12 marks.

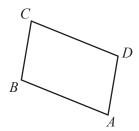
8	The <i>B</i> is	e scale diagram shows the positions, A and B , of two buoys. If due South of A and $AB = 1500$ m.	
	(a)	Write down the scale of the diagram.	
		4	
	<i>a</i> >	Answer 1 cm to	
	(b)	A third buoy is positioned at C which is due East of B and 1800 m from A.	
		Mark the position of C on the diagram. [2]	
	(c)	Calculate the actual distance BC. Give your answer correct to the nearest metre.	
			1

4024/22/M/J/13

	13	
(d)	A boat travels from C to A at an average speed of x m/s. A second boat travels from B to A at an average speed 1 m/s faster than the first boat. It takes the first boat 1 minute longer to reach A than the second boat.	For Examiner's Use
	Write down an equation in x and show that it simplifies to $x^2 - 4x - 30 = 0$.	
(e)	Solve $x^2 - 4x - 30 = 0$, giving each answer correct to two decimal places.	
(f)	Answer $x = \dots$ or	
	Answerseconds [1]	

9 (a) *ABCD* is a parallelogram.





$$\overrightarrow{AB} = \begin{pmatrix} -4\\2 \end{pmatrix}$$
 and $\overrightarrow{BC} = \begin{pmatrix} 1\\4 \end{pmatrix}$.

(i) Find \overrightarrow{BD} .

Answer $\left(\begin{array}{c} \end{array}\right)$ [1]

(ii) Calculate $|\overrightarrow{AC}|$.

Answer[2]

(iii) The parallelogram ABCD is mapped onto the parallelogram PBQR.

$$\overrightarrow{PB} = \begin{pmatrix} -12 \\ 6 \end{pmatrix}$$
 and $\overrightarrow{BQ} = \begin{pmatrix} 3 \\ 12 \end{pmatrix}$.

(a) Describe fully the **single** transformation that maps the parallelogram *ABCD* onto the parallelogram *PBQR*.

Answer

.....[2]

(b)	S is the midpoint of PQ .
	Find \overrightarrow{SR} .

For Examiner's Use

Answer
$$\left(\begin{array}{c} \end{array}\right)$$
 [2]

(b)

$$f(x) = \frac{3x+2}{5}$$

Find

(i) f (-4),

(ii) the value of g such that f(g) = 7,

(iii) $f^{-1}(x)$.

Answer
$$f^{-1}(x) =[2]$$

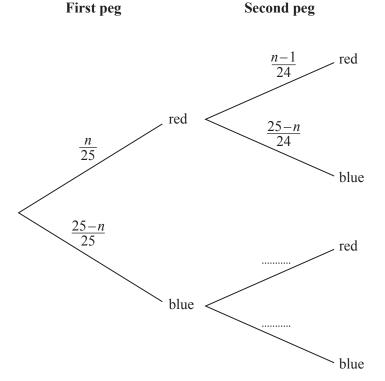
10 (a) A bag contains red and blue pegs.

Altogether there are 25 pegs of which n are red.

Rashid picks two pegs without replacement.

The tree diagram shows the possible outcomes and their probabilities.

For Examiner's Use



(i) Complete the tree diagram. [2]

(ii) (a) Write an expression, as a single fraction in terms of n, for the probability that Rashid picks a red peg then a blue peg in that order.

Answer[1]

(b) The probability that Rashid picks a red peg then a blue peg in that order is $\frac{1}{p}$. Given that the number of red pegs, n, satisfies the equation $n^2 - 25n + 150 = 0$, find p.

Answer $p = \dots [2]$

(iii)	Solve	$n^2 - 25n + 150 = 0$	to find the possible values of n .

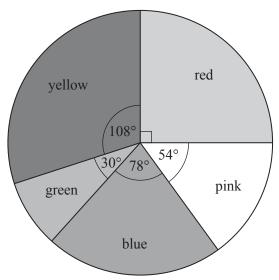
For	
Examiner	Ś
Ilso	

4			ra-	1
Answer	n =	 or	 4	l

(iv) Given that at the start there are more blue pegs than red pegs in the bag, find the probability that Rashid picks two red pegs.

Answer	 [2]	ı
	 _	ı

(b) Each member of a group of children was asked their favourite colour.The pie chart represents the results.



(i) The number of children whose favourite colour is red is 75. Find the number of children in the group.

Answer	 Γ1 ⁻	1

(ii) Find, in its simplest form, the fraction of children whose favourite colour is green.

(iii) How many more children answered yellow than answered blue?

Answer	Γ1	Ī	1
THOWE	 1	_	ı

11 (a) The table shows some values of x and the corresponding values of y for $y = 2x^3 - 3x^2 + 5$.

x	-1.5	-1	-0.5	0	0.5	1	1.5	2
у		0	4	5	4.5	4	5	9


(i) Complete the table.

[1]

For Examiner's Use

(ii) Using a scale of 4 cm to represent 1 unit, draw a horizontal x-axis for $-1.5 \le x \le 2$. Using a scale of 2 cm to represent 5 units, draw a vertical y-axis for $-10 \le y \le 10$.

Draw the graph of
$$y = 2x^3 - 3x^2 + 5$$
 for $-1.5 \le x \le 2$. [3]



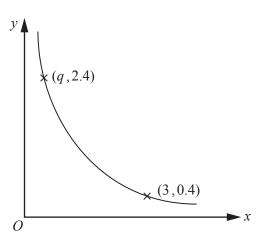
(iii) Use your graph to estimate the gradient of the curve when x = 1.5.

Answer[2]

(iv) By drawing a suitable line on your graph, find the solution of the equation $2x^3 - 3x^2 + 4 = 0$.

Answer x = [2]

(b)



For Examiner's Use

The graph shows a sketch of the curve $y = \frac{p}{x}$. Two points on the curve are (3, 0.4) and (q, 2.4).

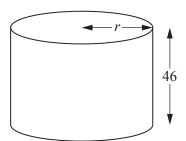
(i) Find p and q.

Answer	<i>p</i> =	
	q =	[2]

(ii) Calculate the gradient of the straight line joining the points (3, 0.4) and (q, 2.4).

Answer[2]

12 (a)

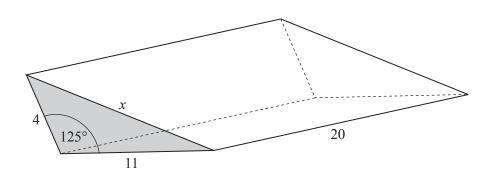


For Examiner's Use

A cylindrical tank of height 46 cm and radius r cm has a capacity of 70 litres.

Find the radius correct to the nearest centimetre.

(b)



A triangular prism has length 20 cm.

The sides of the shaded cross-section are 4 cm, 11 cm and x cm. The angle between the sides of length 4 cm and 11 cm is 125°.

(i) Calculate the area of the shaded cross-section.

(ii)	Calculate the volume of the prism.			For Examiner's Use
(iii)	Calculate x.	Answer	em ³ [1]	
(iv)	Calculate the surface area of the prism.	Answer	<i>x</i> =[4]	
		Answer	cm ² [2]	

BLANK PAGE

Permission to reproduce items where third-party owned material protected by copyright is included has been sought and cleared where possible. Every reasonable effort has been made by the publisher (UCLES) to trace copyright holders, but if any items requiring clearance have unwittingly been included, the publisher will be pleased to make amends at the earliest possible opportunity.

University of Cambridge International Examinations is part of the Cambridge Assessment Group. Cambridge Assessment is the brand name of University of Cambridge Local Examinations Syndicate (UCLES), which is itself a department of the University of Cambridge.